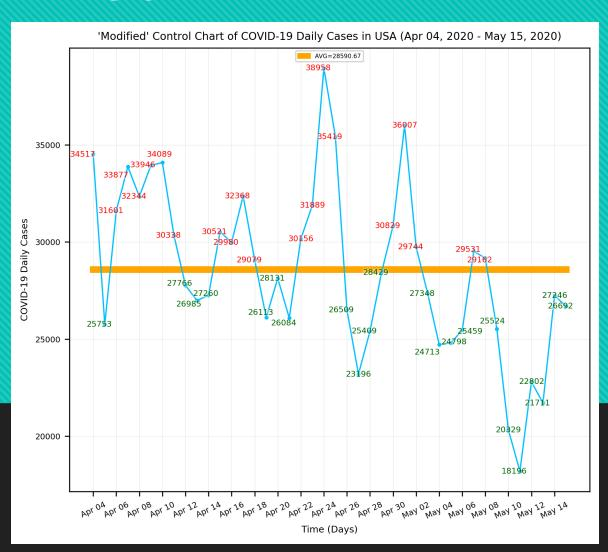
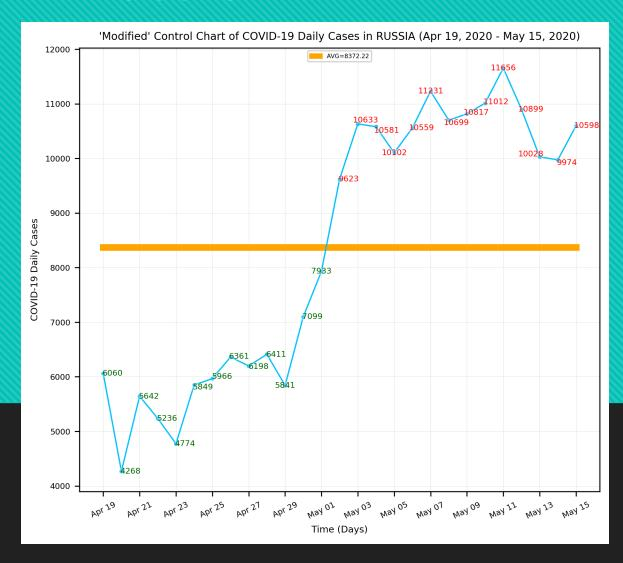
COVID-19 'MODIFIED' Control Chart Analysis

USA



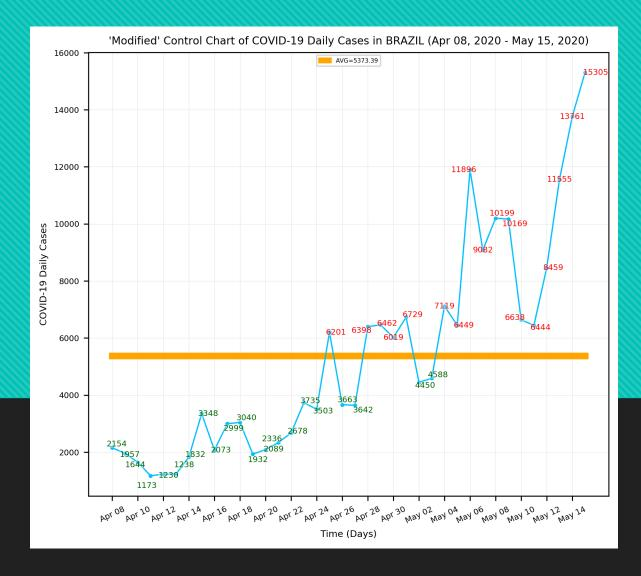
- Two points, out of three successive points, are on the same side of the centerline in Zone A or beyond.
 - The last three points (5/13/20 5/15/20) are all below the control line, which suggests a good 'out-of-control' pattern for COVID-19 cases in USA.
- Four points, out of five successive points, are on the same side of the centerline in Zone B or beyond.
 - The last five points (5/11/20 5/15/20) are all below the control line, which suggests a good 'out-of-control' pattern for COVID-19 cases in USA.

Russia



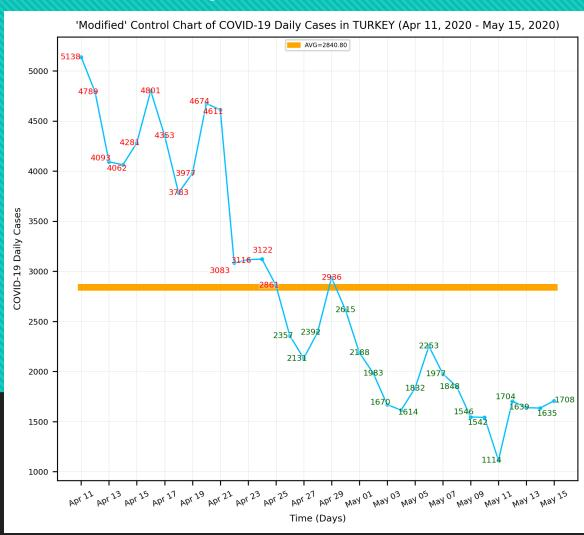
- Two points, out of three successive points, are on the same side of the centerline in Zone A or beyond.
 - The last three points (5/13/20 5/15/20) are all above the control line, which suggests a bad 'out-of-control' pattern for COVID-19 cases in Russia.
- Four points, out of five successive points, are on the same side of the centerline in Zone B or beyond.
 - The last five points (5/11/20 5/15/20) are all above the control line, which suggests a bad 'out-of-control' pattern for COVID-19 cases in Russia.
- Nine successive points are on one side of the centerline.
 - Nine consecutive points (5/7/20 5/15/20) are all on one side (above) of the centerline. This bad 'out-of-control' pattern indicates that the daily COVID-19 cases in Russia are stabilizing in a bad direction.

Brazil



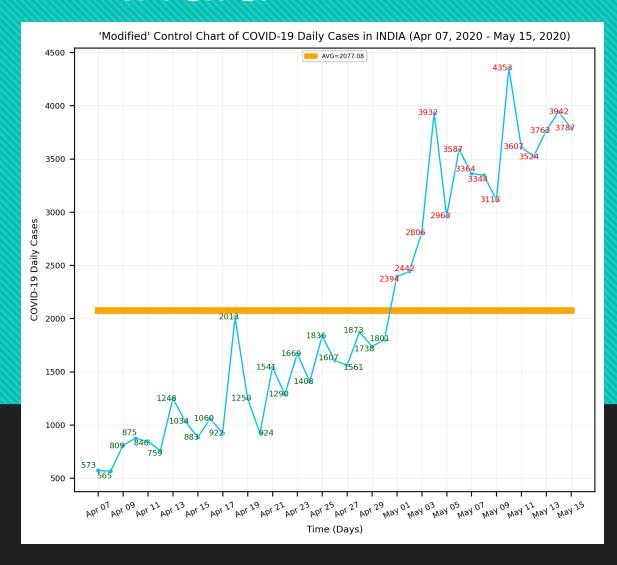
- Two points, out of three successive points, are on the same side of the centerline in Zone A or beyond.
 - The last three points (5/13/20 5/15/20) are all above the control line, which suggests a bad 'out-of-control' pattern for COVID-19 cases in Brazil.
- Four points, out of five successive points, are on the same side of the centerline in Zone B or beyond.
 - The last five points (5/11/20 5/15/20) are all above the control line, which indicates that there is a bad 'out-of-control' pattern for COVID-19 cases in Brazil.
- Nine successive points are on one side of the centerline.
 - Nine consecutive points (5/7/20 5/15/20) are all on one side (above) of the centerline. This bad 'out-of-control' pattern indicates that the daily COVID-19 cases in Brazil are stabilizing in a bad direction.

Turkey



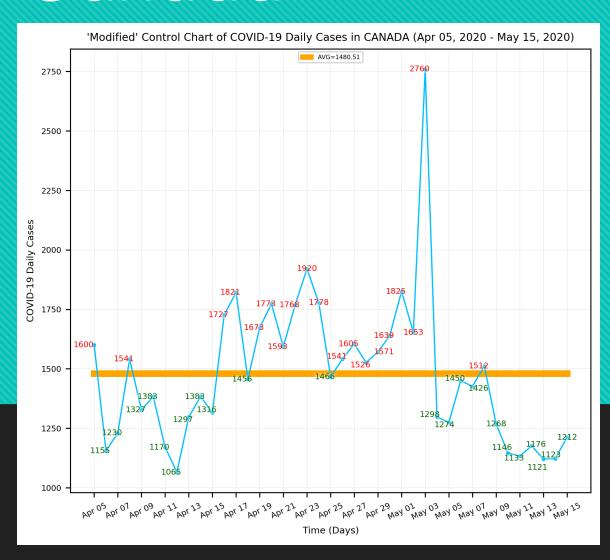
- Two points, out of three successive points, are on the same side of the centerline in Zone A or beyond.
 - The last three points (5/13/20 5/15/20) are all below the control line, which suggests a good 'out-of-control' pattern for COVID-19 cases in Turkey.
- Four points, out of five successive points, are on the same side of the centerline in Zone B or beyond.
 - The last five points (5/10/20 5/15/20) are all below the control line, which suggests a good 'out-of-control' pattern for COVID-19 cases in Turkey.
- Nine successive points are on one side of the centerline.
 - Nine consecutive points (5/7/20 5/15/20) are all on one side (below) of the centerline. This good 'out-of-control' pattern indicates that the daily COVID-19 cases in Turkey are stabilizing in a positive direction.

India



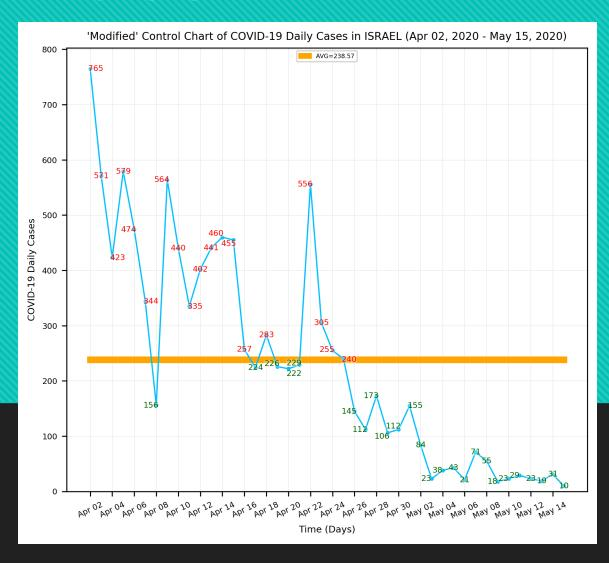
- Two points, out of three successive points, are on the same side of the centerline in Zone A or beyond.
 - The last three points (5/13/20 5/15/20) are all below the control line, which suggests a good 'out-of-control' pattern for COVID-19 cases in India.
- Four points, out of five successive points, are on the same side of the centerline in Zone B or beyond.
 - The last five points (5/11/20 5/15/20) are all below the control line, which suggests a good 'out-of-control' pattern for COVID-19 cases in India.
- Nine successive points are on one side of the centerline.
 - Nine consecutive points (5/7/20 5/15/20) are all on one side (above) of the centerline. This bad 'out-of-control' pattern indicates that the daily COVID-19 cases in India are stabilizing in a bad direction.

Canada



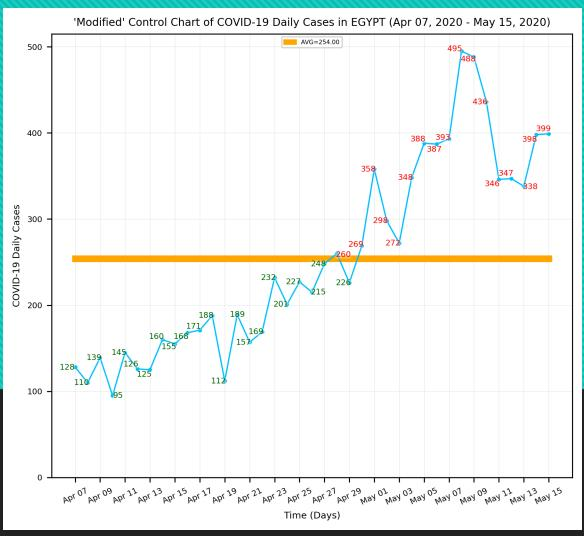
- Two points, out of three successive points, are on the same side of the centerline in Zone A or beyond.
 - The last three points (5/13/20 5/15/20) are all below the control line, which suggests a good 'out-of-control' pattern for COVID-19 cases in Canada.
- Four points, out of five successive points, are on the same side of the centerline in Zone B or beyond.
 - The last five points (5/11/20 5/15/20) are all below the control line, which suggests a good 'out-of-control' pattern for COVID-19 cases in Canada.

Israel



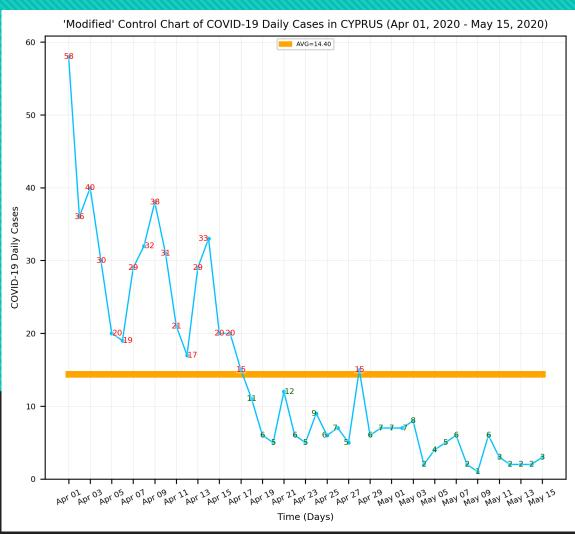
- Two points, out of three successive points, are on the same side of the centerline in Zone A or beyond.
 - o The last three points (5/13/20 5/15/20) are all below the control line, which suggests a good 'out-of-control' pattern for COVID-19 cases in Israel.
- Four points, out of five successive points, are on the same side of the centerline in Zone B or beyond.
 - The last five points (5/11/20 5/15/20) are all below the control line, which suggests a good 'out-of-control' pattern for COVID-19 cases in Israel.
- Nine successive points are on one side of the centerline.
 - Nine consecutive points (5/7/20 5/15/20) are all on one side (below) of the centerline. This good 'out-of-control' pattern suggests that the daily COVID-19 cases in Israel are stabilizing in a positive direction.

Egypt



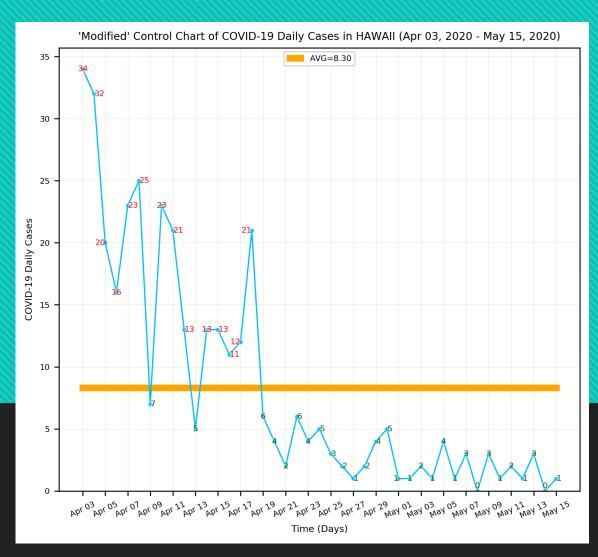
- Two points, out of three successive points, are on the same side of the centerline in Zone A or beyond.
 - o The last three points (5/13/20 5/15/20) are all above the control line, which suggests a bad 'out-of-control' pattern for COVID-19 cases in Egypt.
- Four points, out of five successive points, are on the same side of the centerline in Zone B or beyond.
 - The last five points (5/11/20 5/15/20) are all above the control line, which suggests a bad 'out-of-control' pattern for COVID-19 cases in Egypt.
- Nine successive points are on one side of the centerline.
 - Nine consecutive points (5/7/20 5/15/20) are all on one side (above) of the centerline. This bad 'out-of-control' pattern indicates that the daily COVID-19 cases in Egypt are stabilizing in a bad direction.

Cyprus



- Two points, out of three successive points, are on the same side of the centerline in Zone A or beyond.
 - o The last three points (5/13/20 5/15/20) are all below the control line, which suggests a good 'out-of-control' pattern for COVID-19 cases in Cyprus.
- Four points, out of five successive points, are on the same side of the centerline in Zone B or beyond.
 - The last five points (5/11/20 5/15/20) are all below the control line, which suggests a good 'out-of-control' pattern for COVID-19 cases in Cyprus. A good 'out-of-control' sign. Also, a linear trend line with a downward slope can be observed from 4/1/20.
- Nine successive points are on one side of the centerline.
 - Nine consecutive points (5/7/20 5/15/20) are all on one side (below) of the centerline. This good 'out-of-control' pattern suggests that the daily COVID-19 cases in Cyprus are stabilizing in a positive direction.

Hawaii



- Two points, out of three successive points, are on the same side of the centerline in Zone A or beyond.
 - o The last three points (5/13/20 5/15/20) are below the control line, which suggests a good 'out-of-control' pattern for COVID-19 cases in Hawaii.
- Four points, out of five successive points, are on the same side of the centerline in Zone B or beyond.
 - The last five points (5/11/20 5/15/20) are all below the control line, which suggests a good 'out-of-control' pattern for COVID-19 cases in Hawaii. Also, a linear trend line with a downward slope can be observed from 4/3/20.
- Nine successive points are on one side of the centerline.
 - Nine consecutive points (5/7/20 5/15/20) are all on one side (below) of the centerline. This good 'out-of-control' pattern suggests that the daily COVID-19 cases in Hawaii are stabilizing in a positive direction.